

FOR IMMEDIATE RELEASE December 23, 2021

Dallas County Reports a Total of 874 New Positive 2019 Novel Coronavirus (COVID-19) Cases and 17 Deaths, Including 188 Probable Cases

DALLAS – As of 12:00 pm December 23, 2021 Dallas County Health and Human Services is reporting 874 additional positive cases of 2019 novel coronavirus (COVID-19) in Dallas County, 686 confirmed cases and 188 probable cases. There is a cumulative total of *357,430* confirmed cases (PCR test). There is a cumulative total of *66,647* probable cases (antigen test). A total of 5,469 Dallas County residents have lost their lives due to COVID-19 illness.

Due to the observance of the Christmas holiday, Dallas County will not be releasing COVID-19 data on Friday, December 24th through Monday, December 27th. Reporting will resume on Tuesday, December 28. Tuesday's reporting will be the COVID-19 data received on Thursday, December 23. Wednesday's reporting will include data from Friday the 24th through Tuesday the 28th.

Dallas County Health and Human Services (DCHHS) provided more than 500,000 total doses of COVID-19 vaccine at the Fair Park mega-vaccine clinic, which operated January 11 through July 17. A vaccination clinic is open at the Dallas College Eastfield Campus Location on Tuesdays – Saturdays from 9am-6pm. A weekly pop-up vaccination clinic will take place at Fair Park on Sundays, from 10am – 4pm, starting November 21st, 2021.

The additional deaths being reported today include the following:

- A man in his 30's who was a resident of the City of Garland. He had been critically ill in an area hospital and had underlying high risk health conditions.
- A man in his 30's who was a resident of the City of Garland. He had been critically ill in an area hospital and had underlying high risk health conditions.
- A man in his 40's who was a resident of the City of Mesquite. He had been hospitalized and had underlying high risk health conditions.
- A woman in her 40's who was a resident of the City of Dallas. She had been critically ill in an area hospital and had underlying high risk health conditions.
- A man in his 50's who was a resident of the City of Garland. He had been critically ill in an area hospital and had underlying high risk health conditions.
- A woman in her 50's who was a resident of the City of Mesquite. She had been hospitalized and had underlying high risk health conditions.
- A man in his 50's who was a resident of the City of Garland. He had been critically ill in an area hospital and had underlying high risk health conditions.

- A woman in her 60's who was a resident of the City of Mesquite. She had been hospitalized and had underlying high risk health conditions.
- A man in his 60's who was a resident of the City of Garland. He had been critically ill in an area hospital and had underlying high risk health conditions.
- A woman in her 60's who was a resident of the City of Dallas. She expired in an area hospital ED and had underlying high risk health conditions.
- A woman in her 70's who was a resident of the City of Grand Prairie. She had been critically ill in an area hospital and did not have underlying high risk health conditions.
- A woman in her 70's who was a resident of the City of Mesquite. She had been critically ill in an area hospital and had underlying high risk health conditions.
- A woman in her 70's who was a resident of the City of Dallas. She had been critically ill in an area hospital and had underlying high risk health conditions.
- A woman in her 70's who was a resident of the City of Dallas. She expired in hospice and had underlying high risk health conditions.
- A woman in her 80's who was a resident of the City of Irving. She expired in hospice and had underlying high risk health conditions.
- A woman in her 90's who was a resident of the City of Dallas. She expired in a facility and had underlying high risk health conditions.
- A woman in her 90's who was a resident of the City of Carrollton. She expired in hospice and had underlying high risk health conditions.

To date, a total of 613 cases with SARS-CoV-2 variants have been identified and investigated in residents of Dallas County, including: 151 cases of B.1.1.7 (Alpha); 4 cases of B.1.351 (Beta); 409 cases of B.1.617.2 (Delta); 11 cases of B.1.427 (Epsilon); 19 cases of P.1 (Gamma); 9 cases of B.1.526 (Iota); 4 case of C.37 (Lambda); 1 case of B.1.621 (Mu); 4 cases of B.1.1.529 (Omicron); and 1 case of P.2 (Zeta). One hundred and twenty-nine cases have been hospitalized and 9 have died. Nine COVID-19 variant cases were reinfections. One hundred and forty-seven people were considered fully vaccinated before infection with a COVID-19 variant.

As of 12/22/2021, a total of **3,308** confirmed and probable cases were reported in CDC week 50 (week ending 12/18/21), which is a weekly rate of **125.5** new cases per 100,000 residents.

As of the week ending 12/18/2021, about 77% of Dallas County residents age 12 years and older have received at least one dose of COVID-19 vaccine, including: 96% of residents age 65 years and older; 83% of residents between 40-64 years of age; 73% of residents 25-39 years of age; 62% of residents 18-24 years of age; and 57% of residents 12-17 years of age. In the cities of Addison, Coppell, Highland Park, Irving, and Sunnyvale, greater than 90% of residents 18 years of age and older have received at least one dose of COVID-19 vaccine. In the cities of Desoto, Farmers Branch, Garland and University Park, greater than 80% of residents 18 years of age and older have received at least one dose of COVID-19 vaccine. (See below)

About 68.0% of COVID-19 cases diagnosed in Week 50 were Dallas County residents who were not fully vaccinated. In Dallas County, 21,890 cases of COVID-19 breakthrough COVID-19 infections in fully vaccinated individuals have been confirmed to date, of which 779 (3.6%) were hospitalized and 208 have died due to COVID-19.

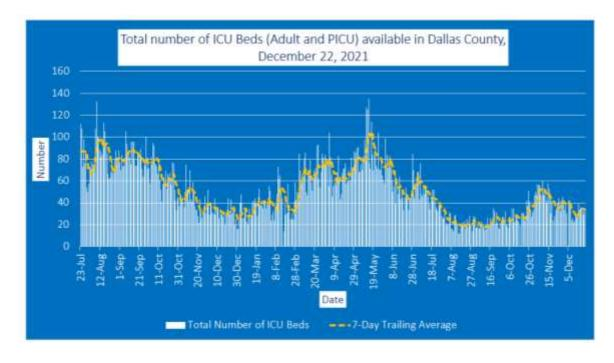
Of all Dallas County residents tested for COVID-19 by PCR during the week ending 12/18/2021 (CDC week 50), **10.8%** of respiratory specimens tested positive for SARS-CoV-2. For week 50, area hospital labs have continued to report elevated numbers and proportions of respiratory specimens that are positive for other respiratory viruses by molecular tests: parainfluenza (5.5%), rhinovirus/enterovirus (40.4%) and RSV (5.0%).

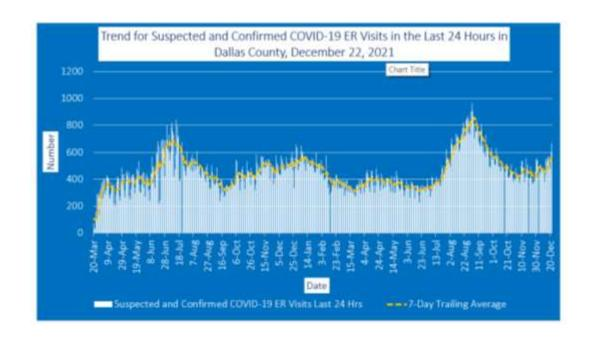
There are currently 25 active long-term care facility outbreaks. A cumulative total of 4,935 residents and 2,912 healthcare workers in long-term facilities in Dallas have been diagnosed with COVID-19. Of these, 1,203 have been hospitalized and 851 have died. About 16% of all deaths reported to date have been associated with long-term care facilities.

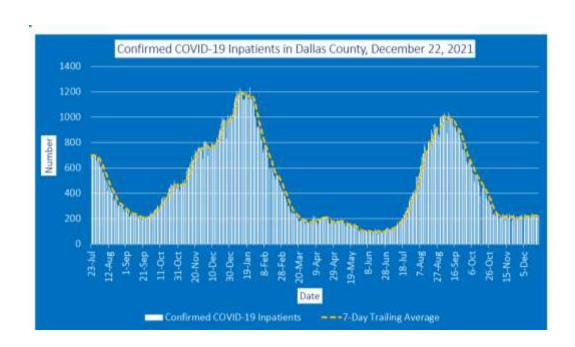
There have been 6 outbreaks of COVID-19 in a congregate-living facility (e.g. homeless shelters, group homes, and halfway homes) reported within the past 30 days. A cumulative total of 767 residents and 263 staff members in congregate-living facilities in Dallas have been diagnosed with COVID-19.

New cases are being reported as a daily aggregate, with more detailed data dashboards and summary reports updated on Friday evenings, available at: https://www.dallascounty.org/departments/dchhs/2019-novel-coronavirus/daily-updates.php.

Local health experts use hospitalizations, ICU admissions, and ER visits as three of the key indicators as part of determining the COVID-19 Risk Level (color-coded risk) and corresponding guidelines for activities during our COVID-19 response. The most recent COVID-19 hospitalization data for Dallas County, as reported to the North Central Texas Trauma Regional Advisory Council, can be found at www.dallascounty.org/covid-19 under "Monitoring Data," and is updated regularly. This data includes information on the total available ICU beds, suspected and confirmed COVID-19 ER visits in the last 24 hours, confirmed COVID-19 inpatients, and COVID-19 deaths by actual date of death. The most recent forecasting from UTSW can be found here.









		Cumulative	Cumulative	Percent of			_
City	Population of City ≥18 years of age ²	Residents 12-17 Years who Received ≥ 1 Dose of COVID- 19 Vaccine ¹	Residents ≥18 Years who Received ≥ 1 Dose of COVID- 19 Vaccine ¹	Residents ≥18 Years Vaccinated with at Least 1 Dose ¹	Cumulative Residents 12- 17 Years Fully Vaccinated ⁴	Cumulative Residents ≥18 Years Fully Vaccinated ⁴	Percent of Residents ≥18 Years Fully Vaccinated ^{1,4}
Addison	13,061	521	13,034	< 99%	329	9,983	76%
Balch Springs	16,590	1,480	12,319	74%	1,097	9,595	58%
Carrollton	105,102	2,350	31,668	N/A	1,753	24,991	N/A
Cedar Hill	34,268	2,712	26,548	78%	2,131	21,523	63%
Cockrell Hill	2,995	197	1,944	65%	149	1,571	53%
Coppell	30,387	3,812	31,154	< 99%	2,914	25,244	83%
Dallas	997,547	56,971	728,511	73%	43,316	568,980	57%
Desato	38,930	2,528	31,341	81%	1,994	25,153	65%
Duncanville	28,841	1,962	21,771	76%	1,526	17,174	60%
Farmers Branch	30,624	1,498	26,027	85%	1,094	20,474	67%
Garland	173,595	13,016	143,701	83%	9,998	114,536	66%
Glenn Heights	8,975	32	608	N/A	14	422	N/A
Grand Prairie	138,103	7,120	68,602	N/A	5,459	53,149	N/A
Highland Park	6,789	518	6,154	91%	397	5,115	75%
Hutchins	4,423	222	2,705	61%	170	2,116	48%
Irving	175,226	14,201	161,022	92%	10,759	124,356	71%
Lancaster	26,977	2,279	21,077	78%	1,831	16,814	62%
Mesquite	101,641	7,647	75,580	74%	5,734	59,607	59%
Richardson	90,645	3,773	51,188	N/A	2,841	40,850	N/A
Rowlett	47,915	2,820	33,572	70%	2,264	27,337	57%
Sachse	19,007	1,132	10,625	N/A	898	8,640	N/A
Seagoville	11,828	891	8,887	75%	721	7,118	60%
Sunnyvale	4,699	541	4,956	< 99%	442	4,120	88%
University Park	18,073	1,965	14,518	80%	1,414	11,799	65%
Wilmer	3,178	244	2,269	71%	188	1,709	54%
ountywide Total ²	1,940,671	130,484	1,530,355	79%	99,472	1,202,824	62%

Does not include vaccinated persons who reside in portions of these cities which are not within Dallas County.

²U.S. Census 2019 estimates of populations of city residents 18 years and older, inclusive of portions of cities located outside of Dallas County.

Not Available (N/A): vaccine coverage not calculated for cities in which >20% of the city population resides outside of Dallas County.

Fully vaccinated = persons who have received 2 doses of mRNA vaccines or 1 dose of Johnson & Johnson COVID-19 vaccine.

Includes only residents with Dallas County—does not include persons who reside in portions of these cities which are not within Dallas County.

"Today we see a continued steep increase in the number of cases. With Omicron becoming the most cutting dominant COVID-19 strain in the United States, we expect to see a fast peaking of cases. It's more important than ever that you practice safety. Obviously, if you have not been vaccinated or not received your booster if you're eligible, please do so immediately. But it's also going to be very important that we wear a mask in indoor settings, outside our home, and outdoor settings where six foot distancing is not possible. Limit your exposure by limiting the number of times you go into indoor settings with strangers, wash your hands frequently, and maintain distance when out exercising. With the great weather we're experiencing, it is far better to take your celebrations outside, or at least open doors and windows to let maximum ventilation into an indoor space when people outside your home are visiting. I want you to have a great Christmas. You've shown such resiliency and courage in this pandemic. Stay safe and have a wonderful time with the ones you love," said Dallas County Judge Clay Jenkins.

All Dallas County COVID-19 Updates and Information can be found here:

<u>https://www.dallascounty.org/covid-19/</u> and all guidance documents can be found here: <u>https://www.dallascounty.org/covid-19/guidance-health.php</u>

Specific Guidance for the Public:

- Dallas County COVID-19 Related Health Guidance for the Public
- Dallas County Measures for Protecting An Institution's Workforce from COVID-19
 Infection: Employer/Employee Guidance
- Dallas County Guidance for Individuals at High-Risk for Severe COVID-19

The Centers for Disease Control and Prevention (CDC) recommends taking everyday preventive actions to help prevent the spread of respiratory diseases, including:

- If you're unvaccinated, avoid close contact outside your home and put 6 feet of distance between yourself and people who don't live in your household.
- Cover your mouth and nose with a cloth face cover when around others and continue to keep about 6 feet between yourself and others. The cloth face cover is not a substitute for social distancing.
- Stay home when you are sick, except to seek medical care
- Wash your hands often and with soap and water for at least 20 seconds and help young children to do the same. If soap and water are not available, use an alcohol-base hand sanitizer with at least 60% alcohol.
- Avoid touching your eyes, nose, and mouth with unwashed hands.
- Avoid close contact with people who are sick.
- Clean and disinfect frequently touched objects and surfaces daily using a regular household cleaning spray or wipes.
- Cover your cough or sneeze with a tissue, then throw the tissue in the trash. If you do not have a tissue, use your sleeve, not your hands. Immediately wash your hands.
- Monitor your health daily. Be alert for symptoms. Take your temperature and follow CDC guidance if symptoms develop.
- CDC recommends that anyone with any signs or symptoms of COVID-19 get tested, regardless of vaccination status or prior infection.

• If you get tested because you have symptoms or were potentially exposed to the virus, you should stay away from others pending test results and follow the advice of your health care provider or a public health professional.

Additional information is available at the following websites:

- · CDC: https://www.cdc.gov/coronavirus/2019-ncov/index.html
- · CDC Travel Information: https://www.cdc.gov/coronavirus/2019-ncov/travelers/index.html
- DSHS: https://dshs.texas.gov/coronavirus/
- DCHHS: https://www.dallascounty.org/departments/dchhs/2019-novel-coronavirus.php

CONTACT:

Clay Lewis Jenkins, Dallas County Judge Clay.Jenkins@dallascounty.org 214-653-7949

###