Dallas County Health and Human Services Arbovirus Surveillance Report



Week 26 ending June 30, 2018

- In week 25, six mosquito traps tested positive for WNV in *Culex quinquefasciatus*. In week 26 to date, four mosquito traps tested positive for WNV in *Culex quinquefasciatus*. Positive traps were located in the following zipcodes: 75044, 75208, 75217, and 75230.
- No human WNV cases have been reported to date for 2018.
- In 2018, no travel-associated confirmed human Zika cases have been identified in Dallas County. One pregnant woman with laboratory criteria for possible Zika infection has been reported to CDC for inclusion in the US Zika Pregnancy Registry.
- Aedes albopictus and Aedes aegypti are currently circulating in the area.

 Table 1. Mosquito Laboratory and Human Case Surveillance Data for WNV in Cx. quinquefasciatus, Dallas County

Week Ending	05/19	05/26	06/02	06/09	06/16	06/23	06/30	YTD
MMWR Week	20	21	22	23	24	25*	26*	
Total Traps Placed in Dallas County ^a	249	243	224	223	248	245	246	3,103
Number of Positive Mosquito Traps (PHL; IL) ^{b,c}	0; 0	0; 0	0; 0	1; 0	2; 0	6; 0	4; 0	13; 0
Number of Pools Tested (PHL; IL) ^{b,c}	188; 19	207; 22	197; 20	187; 23	205; 23	247; 23	208; 24	1,819; 250
Number of Trap Results Currently Pending	0	0	0	0	2	0	3	
Average Number of <i>Cx. quinquefasciatus</i> per Trap ^d	17.7	38.3	41.0	33.9	33.6	73.0	34.1	22.3
Total Number of Cx. quinquefasciatus Trapped and Tested	3,066	5,462	6,015	5,265	6,030	9,001	6,206	44,747
Number of Positive Mosquito Pools (PHL; IL) ^c	0; 0	0; 0	0; 0	2; 0	2; 0	8; 0	5; 0	17; 0
WNV Infection Rate per 1,000 Cx. quinquefasciatus ^e	0.00	0.00	0.00	0.38	0.33	0.91	0.81	
Weekly Vector Index (VI) ^f	0.00	0.00	0.00	0.01	0.01	0.07	0.03	
Presumptive WNV Viremic Blood Donors	0	0	0	0	0	0	0	0
WNV Human Cases (WNND; WNF) ^g	0; 0	0; 0	0; 0	0; 0	0; 0	0; 0	0; 0	0; 0

Table 2. Mosquito Laboratory and Human Case Surveillance Data for Chikungunya, Dengue and Zika Virus, Dallas County

Week Ending	05/19	05/26	06/02	06/09	06/16	06/23	06/30	YTD
MMWR Week	20	21	22	23	24	25*	26*	
Total Biogents Sentinel-Traps Placed in Dallas County ^h	25	27	20	20	28	29	17	222
Average Number of Aedes per Trap ⁱ	6.7	6.3	16.6	8.5	11.1	15.1	12.6	8.6
Chikungunya Human Cases (Confirmed & Probable) ^j	0	0	0	0	0	0	0	0
Dengue Human Cases (Confirmed & Probable) ^k	0	0	0	0	0	0	0	0
Zika Human Cases (Confirmed & Probable)	0	0	0	0	0	0	0	0
Pregnant Women with Possible Zika Infection ^m	0	0	0	0	0	0	0	1

*Data for most recent 2 weeks are preliminary, and reflect results reported as of 12:30 p.m. July 02, 2018.

a. All traps deployed in municipalities submitting data to DCHHS since January 1, 2018. Includes traps without mosquitoes, malfunctioning traps and traps with pending results

b. Excludes traps without female Culex quinquefasciatus identified. Maximum of 50 female Culex quinquefasciatus per pool; more than 1 pool may be tested per trap

c. PHL = Public health laboratory (DSHS, DCHHS) testing performed by viral culture or CDC RT-PCR protocol; IL = Testing from independent labs by alternate methods

d. Average abundance of female Culex quinquefasciatus mosquitoes per trap night/week (excludes non-working traps)

i. Average abundance of Aedes albopictus and Aedes aegypti mosquitoes per night/trap in BG-Traps (excludes non-working traps)

j. Human CHKV cases by week of report to health department (AT : Autochthonous case; I : imported)

k. Human Dengue cases by week of report to the health department

I. Confirmed and probable human Zika cases by week of specimen collection date

m. Possible Zika Virus Infection Among Pregnant Women — United States and Territories, May 2016, http://www.cdc.gov/mmwr/volumes/65/wr/mm6520e1.htm/

e. WNV Infection rates calculated using a Maximum Likelihood Estimation (MLE). Biggerstaff BJ. PooledInfRate, version 4.0; Microsoft Excel Add-In; CDC 2007

f. The Vector Index (VI) reflects the MLE adjusted for Culex quinquefasciatus abundance. VI= \sum_{l=species} \overline{N} i \hfty i\$, where N is the average number of Culex quinquefasciatus mosquitoes collected per trap night and \hfty is the estimated infection rate

g. Human cases by week of report to health department. WNND = West Nile Neuroinvasive Disease; WNF = West Nile Fever

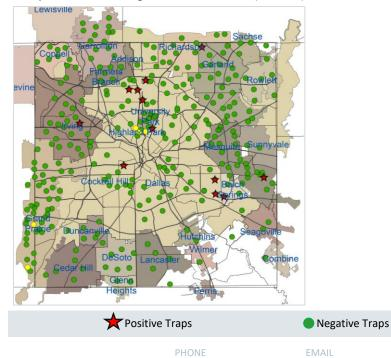
h. All Biogents (BG) Sentinel traps deployed in municipalities submitting data to DCHHS since Week 13.

We	ek Ending		05/19	05/26	06/02	06/09	06/16	06/23	06/30	YTD
MMWR Week		20	21	22	23	24	25*	26*		
	# Human Cases	Range Total # of Traps/Week ¹	# WNV+ Traps							
Addison	0	2	0	0	0	0	0	0	0	0
Balch Springs	0	1-3	0	0	0	0	1	0	0	1
Carrollton	0	7	0	0	0	0	0	0	0	0
Cedar Hill	0	2-6	0	0	0	0	0	0	0	0
Cockrell Hill	0	1	0	0	0	0	0	0	0	0
Coppell	0	6	0	0	0	0	0	0	0	0
Dallas	0	1-73	0	0	0	1	1	3	3	8
DeSoto	0	2-6	0	0	0	0	0	0	0	0
Duncanville	0	2-5	0	0	0	0	0	0	0	0
Farmers Branch	0	3 4	0	0	0	0	0	0	0	0
Garland	0	3 – 27	0	0	0	0	0	0	1	1
Glenn Heights	0	1-2	0	0	0	0	0	0	0	0
Grand Prairie	0	24 – 29	0	0	0	0	0	0	0	0
Highland Park	0	1-6	0	0	0	0	0	1	0	1
Hutchins	0	1-3	0	0	0	0	0	0	0	0
Irving	0	10	0	0	0	0	0	1	0	1
Lancaster	0	4	0	0	0	0	0	0	0	0
Mesquite	0	22	0	0	0	0	0	1	0	1
Richardson	0	12	0	0	0	0	0	0	0	0
Rowlett	0	2 – 7	0	0	0	0	0	0	0	0
Sachse	0	2 – 3	0	0	0	0	0	0	0	0
Seagoville	0	2	0	0	0	0	0	0	0	0
Sunnyvale	0	2	0	0	0	0	0	0	0	0
Unincorporated County	0	1-4	0	0	0	0	0	0	0	0
University Park	0	3 – 5	0	0	0	0	0	0	0	0
Wilmer	0	1	0	0	0	0	0	0	0	0
Total	0		0	0	0	1	2	6	4	13

Table 3. WNV Positive Gravid Mosquit	o Traps and Human WNV Cases b	v City, Dallas County, 2018

*Data for most recent 2 weeks are preliminary, and reflect results reported as of 12:30 p.m. July 02, 2018. ¹Range of numbers of traps placed weekly, in weeks 1 - 26.

Figure 1: All WNV Negative and Positive Mosquito Traps Collected During 2018: Weeks 1-26* (N=3,103)



(214) 819-2004

DCHHS Epidemiology

Figure 2: Cumulative WNV Positive Mosquito Traps Collected During 2018: Weeks 1-26* (N=13)



www.dallascounty.org/hhs

Epidemiology@dallascounty.org

Figure 3: WNV Positive Mosquito Traps Collected During 2018: Weeks 25 and 26* (N=10)

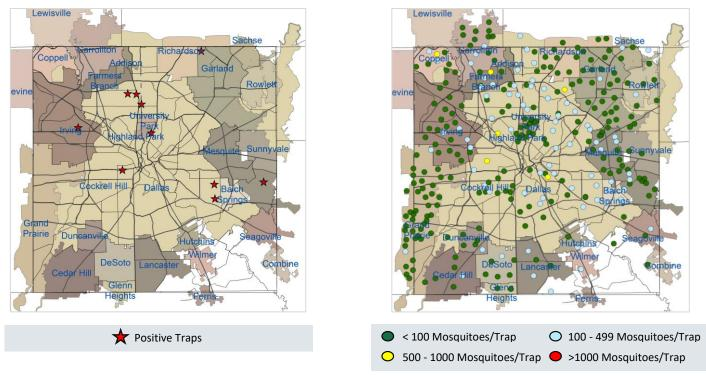
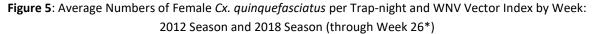
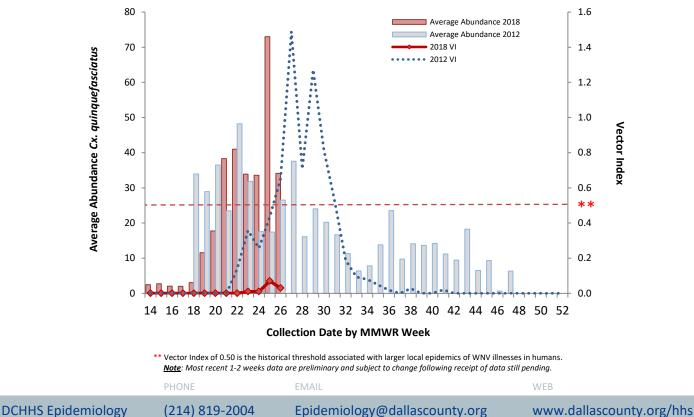


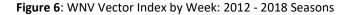
Figure 4: Trap Counts of Female Cx. quinquefasciatus

from 2018 Season: Weeks 1-26*

*Figure 4 only shows traps for which results were available; malfunctioning traps were excluded. Almost all traps are at fixed sites. <u>Note</u>: Most recent 1-2 weeks data are preliminary and subject to change following receipt of data still pending.







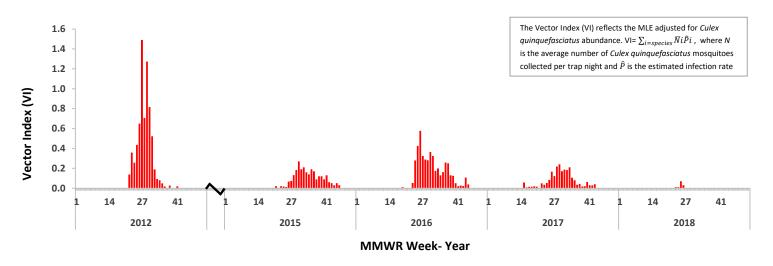


Figure 7: Average Numbers of Female Cx. quinquefasciatus per Trap-night by Week: 2012 - 2018 Seasons

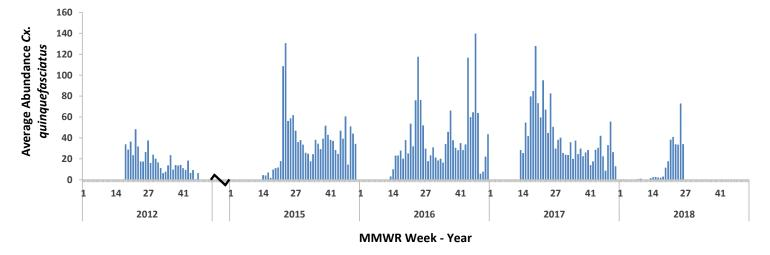


Figure 8: MLE (WNV Infection Rate per 1,000 Cx. quinquefasciatus) by Week: 2012 - 2018 Seasons

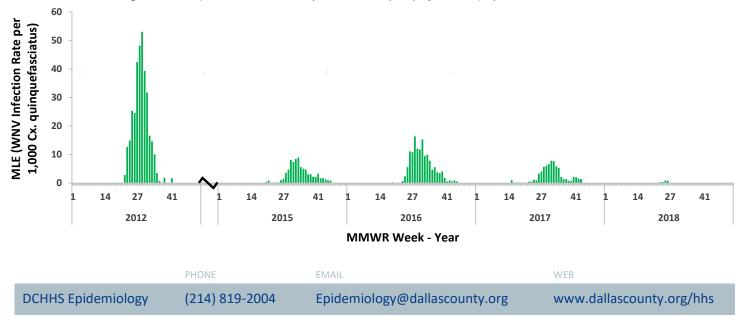


Figure 9: BG-Sentinel Trap Counts of Female Aedes aegypti and Aedes albopictus During 2018: Weeks 13 through 26

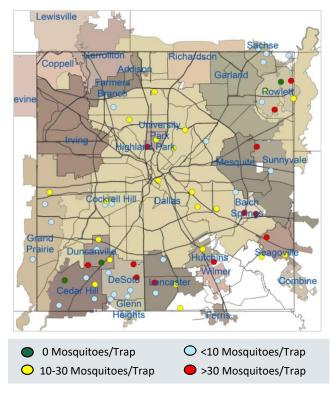
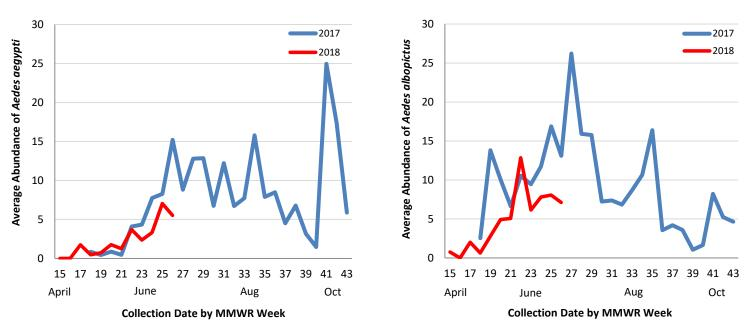


Figure 10: Average Numbers of *Aedes aegypti* per Trap-night: 2017 and 2018 Seasons^{*,†}

Figure 11: Average Numbers of *Aedes albopictus* per Trap-night: 2017 and 2018 Seasons^{*,†}



*Data for most recent 2 weeks are preliminary Routine Aedes BG-Sentinel trapping was conducted during week 15 - 43 in 2017

	PHONE	EMAIL	WEB
DCHHS Epidemiology	(214) 819-2004	Epidemiology@dallascounty.org	www.dallascounty.org/hhs

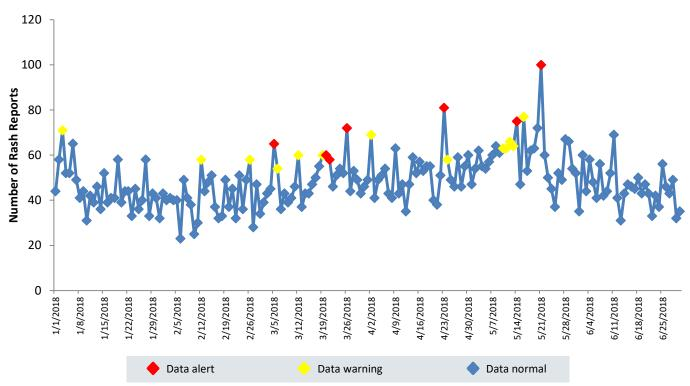


Figure 12: Syndromic Surveillance of Emergency Department Visits for Chief Complaints of Rash, Dallas County: January 1, 2018 – June 30, 2018

Data source: 18 emergency departments in Dallas County hospitals participating in the Electronic Surveillance System for the Early Notification Of Community-based Epidemics (ESSENCE) voluntarily reporting the numbers of persons presenting with self-reported chief complaints of rash.

Acknowledgements:

We are grateful for the partnership of the following contributors to our county-wide Arboviral Surveillance Report:

Mosquito Trapping and Data from Environmental Health Services Divisions of the Following Cities:

Addison **Highland Park Balch Springs** Hutchins Carrollton Irving Cedar Hill Lancaster Cockrell Hill Mesquite Coppell Richardson Dallas Rowlett DeSoto Sachse Duncanville Seagoville Farmers Branch Sunnyvale Garland **University Park Glenn Heights** Wilmer Grand Prairie

Mosquito Trapping and Data From:

DCHHS Environmental Health Services: Vector Control Division Municipal Mosquito Vector Disease Control International

Mosquito Speciation and Laboratory Testing:

DCHHS Environmental Health Services: Mosquito Lab DCHHS LRN Laboratory DSHS Laboratory Services, Arbovirus-Entomology Team Municipal Mosquito Human Case Reports and Investigations: Area Acute Care Hospitals and Healthcare Providers Dallas County Medical Examiner's Office City of Dallas Vital Statistics Unit Carter Blood Care American Red Cross DCHHS Acute Communicable Disease Epidemiology Division Zika Pregnancy Registry Team
DSHS Laboratory Services, Arbovirus-Entomology Team Municipal Mosquito <u>Human Case Reports and Investigations</u> : Area Acute Care Hospitals and Healthcare Providers Dallas County Medical Examiner's Office City of Dallas Vital Statistics Unit Carter Blood Care American Red Cross DCHHS Acute Communicable Disease Epidemiology Division
Municipal Mosquito Human Case Reports and Investigations: Area Acute Care Hospitals and Healthcare Providers Dallas County Medical Examiner's Office City of Dallas Vital Statistics Unit Carter Blood Care American Red Cross DCHHS Acute Communicable Disease Epidemiology Division
Human Case Reports and Investigations: Area Acute Care Hospitals and Healthcare Providers Dallas County Medical Examiner's Office City of Dallas Vital Statistics Unit Carter Blood Care American Red Cross DCHHS Acute Communicable Disease Epidemiology Division
Area Acute Care Hospitals and Healthcare Providers Dallas County Medical Examiner's Office City of Dallas Vital Statistics Unit Carter Blood Care American Red Cross DCHHS Acute Communicable Disease Epidemiology Division
Dallas County Medical Examiner's Office City of Dallas Vital Statistics Unit Carter Blood Care American Red Cross DCHHS Acute Communicable Disease Epidemiology Division
City of Dallas Vital Statistics Unit Carter Blood Care American Red Cross DCHHS Acute Communicable Disease Epidemiology Division
Carter Blood Care American Red Cross DCHHS Acute Communicable Disease Epidemiology Division
American Red Cross DCHHS Acute Communicable Disease Epidemiology Division
DCHHS Acute Communicable Disease Epidemiology Division
Zika Pregnancy Registry Team
Arboviral Case Investigation and Clinical Inquiries Team
For inquiries related to this Arboviral Surveillance Report, please contact: James Blackwell, MPH

	PHONE	EMAIL	WEB
DCHHS Epidemiology	(214) 819-2004	Epidemiology@dallascounty.org	www.dallascounty.org/hhs