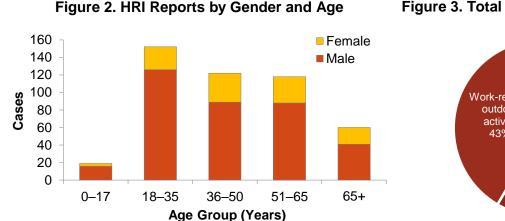


Week 30 ending July 28, 2018

Figure 1. Reported Heat-Related Illness (HRI) by Type

Week Ending	6/23	6/30	7/07	7/14	7/21	7/28	8/04	- Total YTD
MMWR Week	25	26	27	28	29	30	31 [†]	
Heat Cramps	7	13	9	11	28	27	5	157
Heat Exhaustion	19	28	20	15	56	43	6	281
Heat Stroke	2	3	4	2	9	16	0	53
Deaths	0	1	0	0	0	0	1	2
Total HRI	28	45	33	28	93	86	12	493





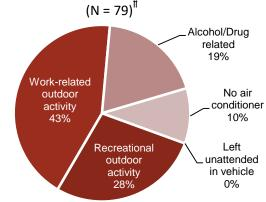
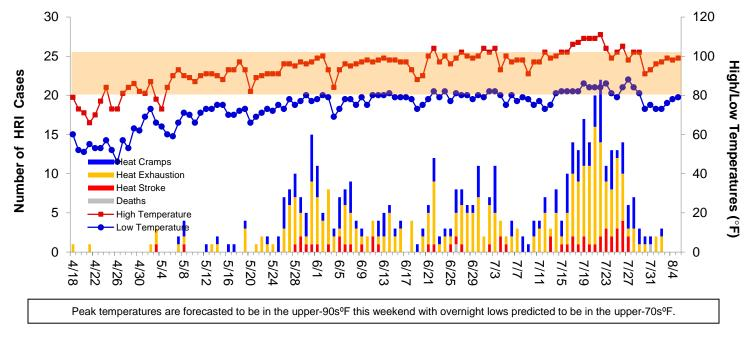


Figure 4. Daily Temperatures versus HRI Reports in Dallas County



Data obtained from hospitals participating in the Electronic Surveillance System for the Early Notification of Community-based Epidemics (ESSENCE) from April 18, 2018 through the present. Depicted are the numbers of patients presenting to Emergency Departments in Dallas County hospitals with heat-related chief complaints. Only includes deaths which have been confirmed by Medical Examiner's office as heat related.

[†]Data for most recent week is preliminary and reflects results reported as of 12:30 p.m. August 03, 2018. [¶]Includes only HRI cases reported by hospital infection preventionist.