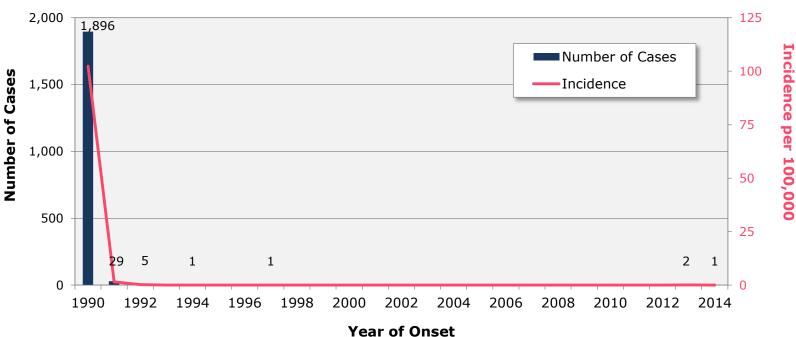
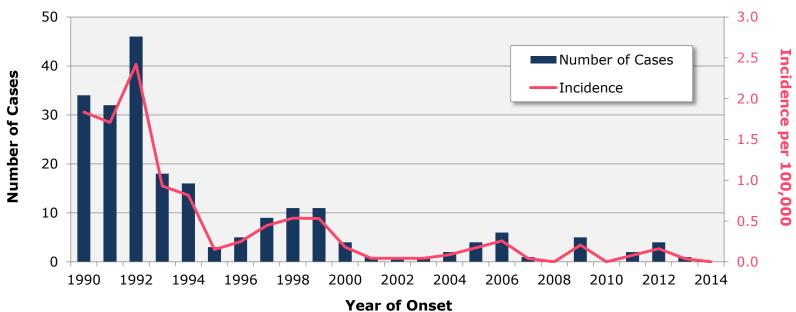
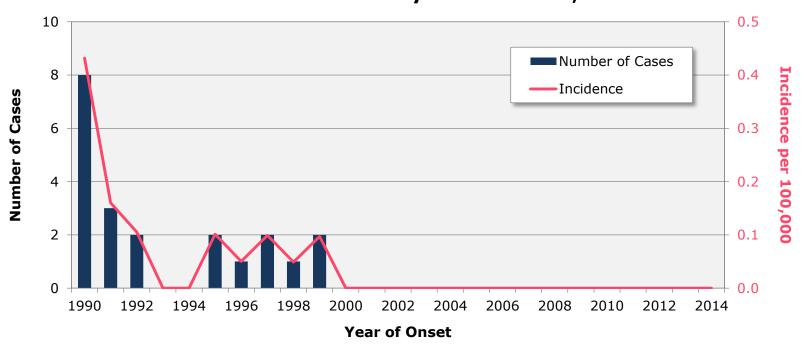
## Measles Cases and Incidence by Year of Onset, 1990-2014



## Mumps Cases and Incidence by Year of Onset, 1990-2014



## Rubella Cases and Incidence by Year of Onset, 1990-2014



Incidence calculated using projected population data for 2014.

Data Sources: Dallas County Department of Health and Human Services, Epidemiology Division; National Electronic Disease Surveillance System (NEDSS); Texas Department of State Health Services, Center for Health Statistics, available at <a href="http://www.dshs.state.tx.us/chs/popdat/detailX.shtm">http://www.dshs.state.tx.us/chs/popdat/detailX.shtm</a>.

DCHHS Epidemiology Rev. 9/2/2015